

NF 60 DIAPHRAGM LIQUID PUMP





ADVANTAGES

Please visit our website www.knf.com to get more information.

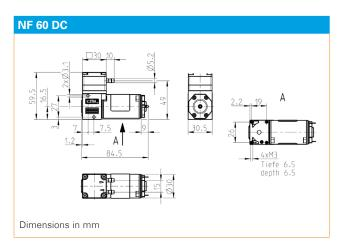
POSSIBLE AREAS OF USE

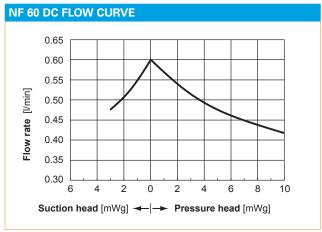
Series model	NF 60				
Material options	KP/KP .51*	KT	TT	FT	
Pump head	PP	PP	PVDF	PTFE	
Diaphragm	PTFE	PTFE	PTFE	PTFE	
Valves	EPDM	FFKM	FFKM	FFKM	
Resonating diaphragm	PTFE	PTFE	PTFE	PTFE	
Flow rate at atm. pressure (I/min)	0.6				
Suction height (mWg)	3				
Pressure head (mWg)	10				
Permissible ambient temperature (°C)	+5 to +40				
Permissible liquid temperature (°C)	+5 to +80				
IP protection factor pump	30				
ELECTRICAL DATA					
Drive options	DC	DCB-B**		DCB-B4**	
Operating voltage (V)	12/24	12/24		10-26.4	
Power consumption (W)	8.3/8.6	7.7/7.9		9	
l load max. (A)	0.69/0.36	0.64/0.33		0.74-0.32	
IP protection factor motor	00 54				
Weight (g)	190 220				

^{*} Food grade conformity according to the standard NSF/ANSI 169
** Stands for brushless DC motor

NF 60 DC

PERFORMANCE DATA			
Series model	Flow rate at atm. pressure (I/min)	Max. suction height (mWg)	Max. pressure head (mWg)
NF 60 DC	0.6	3	10



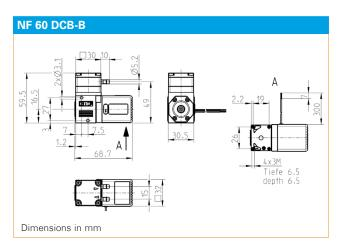


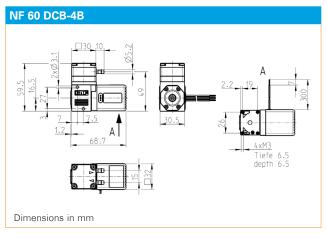
NF 60 DCB-B

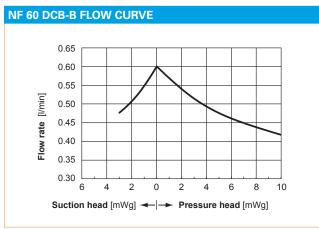
PERFORMANCE DATA			
Series model	Flow rate at atm. pressure (I/min)	Max. suction height (mWg)	Max. pressure head (mWg)
NF 60 DCB-B	0.6	3	10

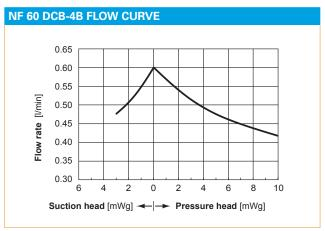
NF 60 DCB-4B

PERFORMANCE DATA			
Series model	Flow rate at atm. pressure (I/min)	Max. suction height (mWg)	Max. pressure head (mWg)
NF 60 DCB-4B	0.6	3	10









ELECTRIC SPECIFICATIONS		
Wires	AWG 24	
Wires assignment	red = +VS black = - VS/GND	

ELECTRIC SPECIFICATIONS		
Wires	AWG 24	
Wires assignment	red = +VS black = - VS/GND white = Vctr-input green = FG-output	
Input signal	0-5 V	

OPTIONS		
Description	Illustration	Details
Motors with special voltages or frequencies		Various voltage options, higher and lower service life
Electrical connectors		Specific customers requirements such as special connections (Molex, AMP, etc.)
Different hydraulic connection types		Internal thread, compression fittings, manifold connection etc.



NSF National Sanitary Foundation

This certification will confirm that all of the pumps with the code .51 are certified for the use with foods/consumables.



DIGITAL CUSTOMIZATION

Thanks to digital technology, this pump can be quickly adapted to the customer's system. This is done by parametrizing the firmware of the motor at KNF.

Description	Illustration	Details
Fastening elements		Enabling additional mounting options
Diaphragm pressure control valve		The pressure control valve can be used for a more accurate control of flow against a fluctuating back pressure, metering into a vacuum and from a pressurised system.
Pulsation damper		This very versatile pulsation damper reduces the vibration in hoses and pipes and it helps to remove pulsation which is preventing the system from functioning correctly.
Filter	X-G-	KNF filters protect both pumps and other upstream instrumentation and hydraulic circuits against particulate, crystals and fibres which can improve optimum operation.

The performance values for the series models shown on this data sheet were determined under test conditions. The actual performance values may differ and depend in particular on the usage conditions and therefore on the specific application, on the parameters of the components involved in the user's system and on any technical modifications carried out which deviate from the standard configuration or the as delivered condition.

If individual designs have been created for specific customers on the basis of series models, other technical performance data may apply.

Before operation begins, the relevant operating instructions and/or assembly or installation instructions should be read and the safety information contained in these instructions should be noted.

KNF reserves the right to make changes to the product and the associated documentation without prior notice to the customer.

