

NMS010 SERIES MICRO DIAPHRAGM GAS PUMPS



NMS010KPDC-S



NMS010KPDC-L

ADVANTAGES

- Customizing available
- Tested to customers specs
- High performance to size, efficiency and weight ratio
- Excellent reliability/durability
- Speed controllable
- Low sound level
- Long service life

- Uncontaminated transfer
- Maintenance-free
- High chemical resistance
- Can be installed in any position



POSSIBLE AREAS OF USE

- Medical devices
- Analytical equipment
- Emission measurement
- Reprographic
- Degassing
- Safety/Security
- Portable devices

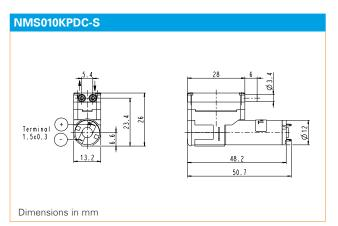
PERFORMANCE DATA				
Series Model	NMS010			
Material design	KPDC-S	KPDC-L		
Pump head	PPS			
Diaphragm	EPDM (FFKM on request)			
Valves	EPDM (FFKM on request)			
Flow rate at atm. pressure (I/min)	0.75	0.75		
Ultimate vacuum (mbar abs.)	600	600		
Ultimate pressure (bar rel)	0.5	0.5		
Permissible media and ambient temperature (° C/° F)	+5° C to +40° C / 41° F to 104° F (extended temperature on request)			
Weight (g/oz)	23/0.81	20/0.71		
ELECTRICAL DATA				
Voltage (V)	5	5		
Motor	DC	DC		
I _{max} (A)	0.14	0.11		

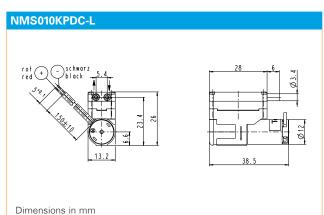
NMS010KPDC-S

PERFORMANCE DATA				
Series model	Flow rate at atm. pressure (I/min)	Max. operating pressure (bar rel)	Ultimate vacuum (mbar abs.)	
	. ,	. ,		
NMS010KPDC-S 5V	0.75	0.5	600	

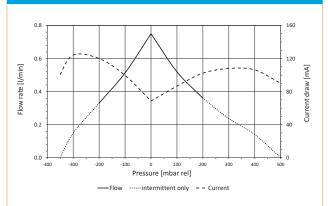
NMS010KPDC-L

PERFORMANCE DATA				
Series model	Flow rate at atm. pressure	Max. operating pressure	Ultimate vacuum	
	(l/min)	(bar rel)	(mbar abs.)	
NMS010KPDC-L 5V	0.75	0.5	600	

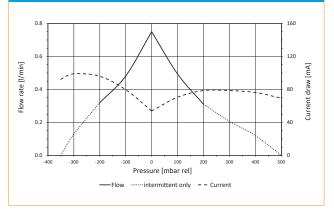




NMS010KPDC-S 5V FLOW CURVE



NMS010KPDC-L 5V FLOW CURVE



OPTIONS				
Description	Illustration	Part No.	Details	
Motors		On request	Other motors and voltages on request.	
Eccentric		On request	Different eccentricities on request.	

The performance values for the series models shown on this data sheet were determined under test conditions. The actual performance values may differ and depend in particular on the usage conditions and therefore on the specific application, on the parameters of the components involved in the user's system and on any technical modifications carried out which deviate from the standard configuration or the as delivered condition. If individual designs have been created for specific customers on the basis of series models, other technical performance data may apply.

Before operation begins, the relevant operating instructions and/or assembly or installation instructions should be read and the safety information contained in these instructions should be noted.

KNF reserves the right to make changes to the product and the associated documentation without prior notice to the customer.



www.knf.com