

## NPK03 SERIES

#### SWING PISTON COMPRESSORS AND VACUUM PUMPS FOR AIR





#### **ADVANTAGES**

- Customizing available
- Tested to customers specs
- High pressure
- Excellent size to performance ratio
- Low noise and vibration
- Long service life
- Uncontaminated transfer

- Maintenance-free
- High chemical resistance
- Can be installed in any position



Please visit our website www.knf.com to get more information.

### POSSIBLE AREAS OF USE

- Medical devices
- Analytical equipmen
- Filtration and nebulization
- Compressed air supply
- Reprographic
- Safety/Security
- Food Industry

PERFORMANCE DATA					
Serienmodell	NPK03	NPK03			
Materialausführung	KVDC-B		KVDC-B4		
Pump head	PPS				
Piston Sealing	PTFE	PTFE			
Valves/O-ring	FPM				
Flow rate at atm. pressure (I/min)	3	3	2.7	2.7	
Ultimate vacuum (mbar abs.)	250	250	250	250	
Ultimate pressure (bar rel)	5.5	5.5	5.5	5.5	
Permissible media and ambient temperature (° C/° F)	+5° C to +40°	C / 41° F to 10	4° F (extended	I temperature on request)	
Weight (g/oz)	440/15.5		360/12.7		
ELECTRICAL DATA					
Voltage (V)	12	24	12	24	
Motor	Brushless DC	Brushless DC		Brushless DC, 4 wire	
I <sub>max</sub> (A)	1.6	0.8	1.2	0.6	

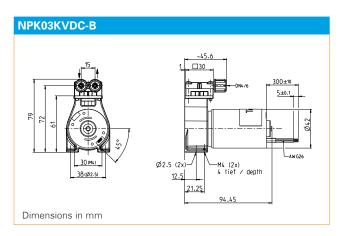
1

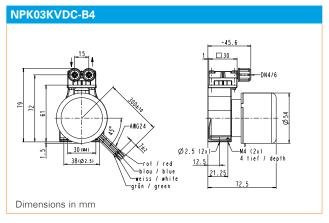
## NPK03KVDC-B

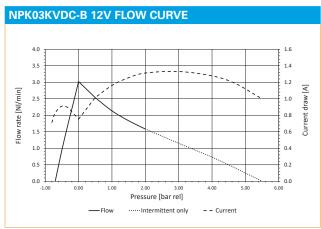
PERFORMANCE DATA				
Series model	Flow rate at atm. pressure (I/min)	Max. operating pressure (bar rel)	Ultimate vacuum (mbar abs.)	
NPK03KVDC-B 12V	3	5.5	250	
NPK03KVDC-B 24V	3	5.5	250	

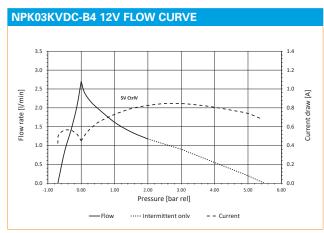
# NPK03KVDC-B4

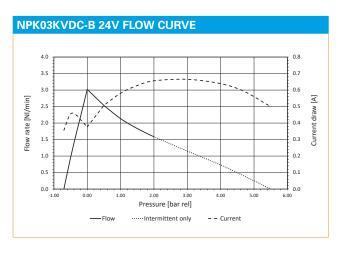
PERFORMANCE DATA				
Series model	Flow rate at atm. pressure (I/min)	Max. operating pressure (bar rel)	Ultimate vacuum (mbar abs.)	
NPK03KVDC-B4 12V	2.7	5.5	250	
NPK03KVDC-B4 24V	2.7	5.5	250	

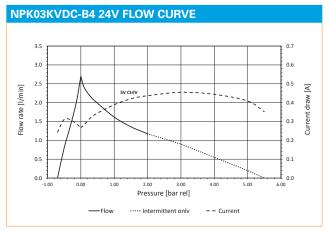












<b>OPTIONS</b>				
Description	Illustration	Part No.	Details	
Motors	CAL	on request	Other motor options are available. Ask your KNF sales contact to find the best solution for you.	
Connecting plate		on request	Hose barbes M5 inside thread UNF 1/4"28 inside thread	
Eccentric		on request	Other eccentricities are available to meet your operating point best.	

ACCESSORIES				
Description	Illustration	Part No.	Details	
Silencer		024805	For hose barbs	
Silencer		314005	For DN4/6 connecting plate	
Mounting plate	0 0	312554		
Rubber-bonded metal		on request		

SPARE PARTS				
Description	Illustration	Part No.	Details	
Spare parts kit		314101	Piston sealing, valves and o-ring	

The performance values for the series models shown on this data sheet were determined under test conditions. The actual performance values may differ and depend in particular on the usage conditions and therefore on the specific application, on the parameters of the components involved in the user's system and on any technical modifications carried out which deviate from the standard configuration or the as delivered condition.

If individual designs have been created for specific customers on the basis of series models, other technical performance data may apply.

Before operation begins, the relevant operating instructions and/or assembly or installation instructions should be read and the safety information contained in these instructions should be noted.

KNF reserves the right to make changes to the product and the associated documentation without prior notice to the customer.

